

# **THINK TANK Satisfaction Survey**

## Satisfaction Survey Results - Fall 2009

### Last Administered: Fall 2009

Target Population: All UA students who accessed THINK TANK services.

The survey was delivered via email to approximately 3000 students via Student Voice, a third party survey management system.

#### Findings

Out of the approximately 3000 students who used the THINK TANK services in the fall 2009, a total of 235 (7%) respondents completed the survey. Of those who responded, more than 90 percent of them were users of the either the Math and Science drop-in tutoring or the Writing Center. Other THINK TANK centers represented in the survey include, weekly course reviews (9%), tier 1 drop-in (5%), fee-based services (5%), SI (3%), second language drop-in (3%), and peer mentoring (2%).

Of the those who used the Math and Science drop-in tutoring, 72 percent were either very satisfied or moderately satisfied with the services. Many of the students reported that THINK TANK services were a critical part in their successful semester. Although the vast majority of feedback was positive there is still room for improvement. Some students suggested that "wait time" was too long when they attempted to access drop-in tutoring, one student reported that although he had enjoyed working with his tutor, he would like more courses supported with drop-in tutoring. He wrote,

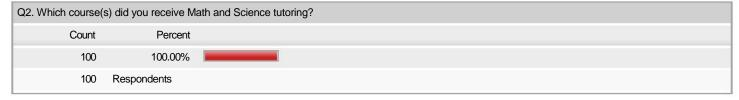
I only know of one tutor for Math 115B. I feel that he is outstanding, but I would like to have had more variety in terms of tutor selection, and also I would have liked to have had more than just 1 time slot once or twice a week to be able to attend. I might suggest setting something up with the business school where cohort students can help mentor those trying to pass their 115 requirements for Eller.

Of the 30 percent who used the Writing Center, more than half scheduled one or more one-on-one appointments with a writing tutor, while the other 45 percent of the students used drop-in services. Overall, 90 percent of the students who accessed the writing center were very satisfied or moderately satisfied. Respondents gave honest feedback in hopes that their insight would lead to enhanced services and greater quality for the future. One student indirectly suggested that increased hours would improve her satisfaction,

I was unable to make an appointent until 1:00 which could sometimes be frustrating. Besides that the tutors made sure they knew what I wanted to focus on, and made that their objective to correct. They always asked if I understood and made the corrections very clear to me. If they didn't know an answer they looked it up which was very helpful.

#### Think Tank 2 Description: Date Created: 12/7/2009 6:02:56 PM Date Range: 12/15/2009 12:00:00 AM - 3/30/2010 11:59:00 PM Total Respondents: 235

Q1. Please indica	te which Think Tank services y	ou used last semester (F	Fall 2009): (Check all that apply)
Count	Respondent %	Response %	
150	63.83%	51.19%	Math and Science Drop In
11	4.68%	3.75%	Tier 1 Drop In
7	2.98%	2.39%	Foreign Language Drop in
72	30.64%	24.57%	The Writing Center
8	3.40%	2.73%	Supplemental Instruction
20	8.51%	6.83%	Weekly Course Review
5	2.13%	1.71%	Peer Mentoring
11	4.68%	3.75%	Fee-based services
9	3.83%	3.07%	None of the above
235	Respondents		
293	Responses		




Q3. How satisfied	Q3. How satisfied are you with the following? - Math and Science tutoring overall					
Count	Percent					
45	31.25%		Very satisfied			
59	40.97%		Moderately satisfied			
29	20.14%		Moderately dissatisfied			
11	7.64%		Very dissatisfied			
144	Respondents					

Q4. How satisfied	Q4. How satisfied are you with the following? - The Math and Science tutors						
Count	Percent						
55	38.19%		Very satisfied				
55	38.19%		Moderately satisfied				
23	15.97%		Moderately dissatisfied				
11	7.64%		Very dissatisfied				
144	Respondents						

Q5. How satisfied	Q5. How satisfied are you with the following? - The times offered for Math and Science tutoring						
Count	Percent						
53	36.81%	_	Very satisfied				
60	41.67%		Moderately satisfied				
20	13.89%		Moderately dissatisfied				
11	7.64%		Very dissatisfied				
144	Respondents						

Q6. Please share c	Q6. Please share comments and/or suggestions about Math and Science tutoring:						
Count	Percent						
83	100.00%						
83	Respondents						

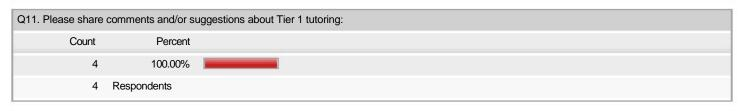


Q8. How satisfied are you with the following? - Tier 1 tutoring overall						
Count	Percent					
3	27.27%	_	Very satisfied			
5	45.45%		Moderately satisfied			
2	18.18%		Moderately dissatisfied			
1	9.09%		Very dissatisfied			
11	Respondents					

Q9. How satisfied are you with the following? - The Tier 1 tutors

Count	Percent	
2	18.18%	Very satisfied
6	54.55%	Moderately satisfied
2	18.18%	Moderately dissatisfied
1	9.09%	Very dissatisfied
11	Respondents	

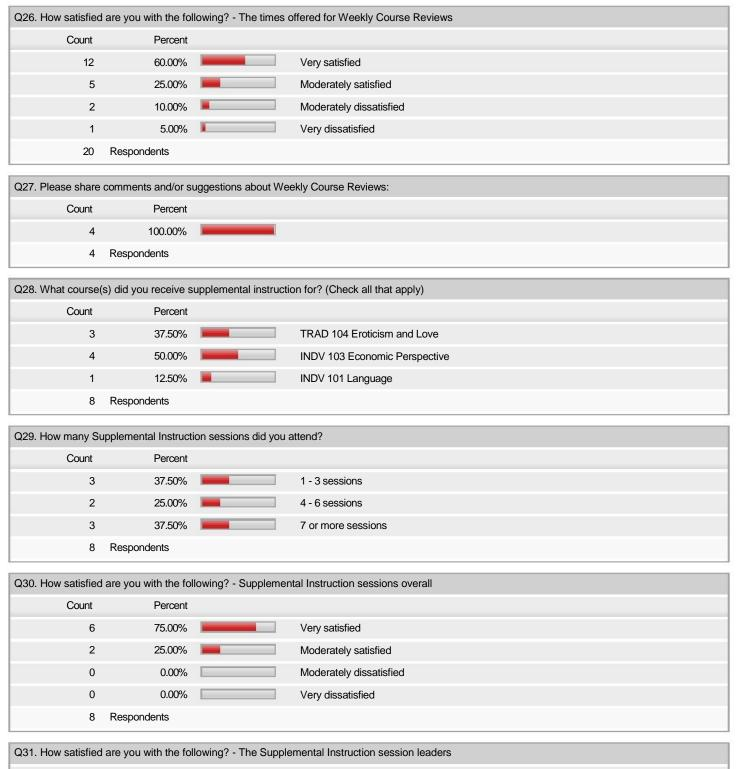
Q10. How satisfied	Q10. How satisfied are you with the following? - The times offered for Tier1 tutoring						
Count	Percent						
6	54.55%		Very satisfied				
4	36.36%		Moderately satisfied				
0	0.00%		Moderately dissatisfied				
1	9.09%		Very dissatisfied				
11	Respondents						



Q12. Which course	s) did you receive Spanish tutoring for?	
Count	Percent	
3	100.00%	
3	Respondents	

13. How satisfied	are you with the foll	lowing? - Spanish tu	utoring overall	
Count	Percent	5		
2	28.57%		Very satisfied	
2	28.57%		Moderately satisfied	
2	28.57%	-	Moderately dissatisfied	
1	14.29%		Very dissatisfied	
7	Respondents			
14. How satisfied	d are you with the foll	lowing? - The Spani	nish tutors	
Count	Percent	<b>U</b>		
2	28.57%		Very satisfied	
3	42.86%		Moderately satisfied	
2	28.57%		Moderately dissatisfied	
0	0.00%		Very dissatisfied	
7	Respondents			
15. How satisfied	are you with the fol	lowing? - The times	s offered for Spanish tutoring	
Count	Percent	0 0 0		
3	42.86%		Very satisfied	
3	42.86%		Moderately satisfied	
	0.00%			
0			Moderately dissatisfied	
0			Moderately dissatisfied	
1 7 16. Please share	14.29% Respondents comments and/or su	Jggestions about Sp	Very dissatisfied	
1	14.29% Respondents	uggestions about Sp	Very dissatisfied	
1 7 16. Please share Count 0 0	14.29% Respondents comments and/or su Percent 0.00% Respondents		Very dissatisfied	
1 7 16. Please share Count 0 0	14.29% Respondents comments and/or su Percent 0.00% Respondents		Very dissatisfied panish tutoring:	
1 7 16. Please share Count 0 0 17. Did you make	14.29% Respondents comments and/or su Percent 0.00% Respondents		Very dissatisfied panish tutoring:	
1 7 16. Please share Count 0 17. Did you make Count	14.29% Respondents comments and/or su Percent 0.00% Respondents e one or more appoir Percent		Very dissatisfied panish tutoring: drop in to the Writing Center?	
1 7 16. Please share Count 0 0 17. Did you make Count 38	14.29% Respondents comments and/or su Percent 0.00% Respondents e one or more appoir Percent 55.88%		Very dissatisfied panish tutoring: drop in to the Writing Center? Appointment	
1 7 16. Please share Count 0 0 17. Did you make Count 38 30 68	14.29% Respondents comments and/or su Percent 0.00% Respondents e one or more appoir Percent 55.88% 44.12%	ntments, or did you o	Very dissatisfied panish tutoring: drop in to the Writing Center? Appointment Drop-in	
1 7 16. Please share Count 0 0 17. Did you make Count 38 30 68	14.29% Respondents comments and/or su Percent 0.00% Respondents e one or more appoir Percent 55.88% 44.12% Respondents	ntments, or did you o	Very dissatisfied panish tutoring: drop in to the Writing Center? Appointment Drop-in	
1 7 16. Please share Count 0 0 17. Did you make Count 38 30 68	14.29% Respondents comments and/or su Percent 0.00% Respondents e one or more appoir Percent 55.88% 44.12% Respondents	ntments, or did you o	Very dissatisfied panish tutoring: drop in to the Writing Center? Appointment Drop-in	
1 7 16. Please share Count 0 0 17. Did you make Count 38 30 68 18. Which course Count	14.29% Respondents comments and/or su Percent 0.00% Respondents e one or more appoir Percent 55.88% 44.12% Respondents (s) did you receive W Percent	ntments, or did you o	Very dissatisfied panish tutoring: drop in to the Writing Center? Appointment Drop-in	
1 7 16. Please share Count 0 0 17. Did you make Count 38 30 68 18. Which course Count 64 64	14.29%       Respondents       comments and/or su       Percent       0.00%       Respondents       e one or more appoint       Percent       55.88%       44.12%       Respondents       s(s) did you receive V       Percent       100.00%	ntments, or did you o	Very dissatisfied panish tutoring: drop in to the Writing Center? Appointment Drop-in in?	
1 7 16. Please share Count 0 0 17. Did you make Count 38 30 68 18. Which course Count 64 64	14.29% Respondents comments and/or su Percent 0.00% Respondents e one or more appoir Percent 44.12% Respondents e(s) did you receive V Percent 100.00% Respondents	ntments, or did you o	Very dissatisfied panish tutoring: drop in to the Writing Center? Appointment Drop-in in?	
1 7 16. Please share Count 0 0 17. Did you make Count 38 30 68 18. Which course Count 64 64	14.29%         Respondents         comments and/or superior         Percent         0.00%         Respondents         e one or more appoint         Percent         55.88%         44.12%         Respondents         (s) did you receive W         Percent         100.00%         Respondents	ntments, or did you o	Very dissatisfied panish tutoring: drop in to the Writing Center? Appointment Drop-in in?	
1 7 16. Please share Count 0 0 17. Did you make Count 38 30 68 18. Which course Count 64 64 19. How satisfied	14.29%       Respondents       comments and/or su       Percent       0.00%       Respondents       e one or more appoir       Percent       55.88%       44.12%       Respondents       (s) did you receive V       Percent       100.00%       Respondents       are you with the foll       Percent	ntments, or did you o	Very dissatisfied panish tutoring: panish tutoring: drop in to the Writing Center? Appointment Drop-in in? enter overall	
1 7 16. Please share Count 0 0 17. Did you make Count 38 30 68 18. Which course Count 64 64 19. How satisfied Count 42	14.29%         Respondents         comments and/or superior         Percent         0.00%         Respondents         e one or more appoint         Percent         55.88%         44.12%         Respondents         (6) did you receive V         Percent         100.00%         Respondents         are you with the foll         Percent         61.76%	ntments, or did you o	Very dissatisfied panish tutoring: panish tutoring: drop in to the Writing Center? Appointment Drop-in in? enter overall Very satisfied	
1 7 16. Please share Count 0 0 17. Did you make Count 38 30 68 18. Which course Count 64 64 19. How satisfied Count 42 20	14.29%         Respondents         comments and/or superior         Percent         0.00%         Respondents         e one or more appoint         Percent         55.88%         44.12%         Respondents         (5) did you receive V         Percent         100.00%         Respondents         are you with the foll         Percent         61.76%         29.41%	ntments, or did you o	Very dissatisfied panish tutoring: panish tutoring: drop in to the Writing Center? Appointment Drop-in in? enter overall Very satisfied Very satisfied Moderately satisfied	

Count	Percent			
40	58.82%			Very satisfied
19	27.94%			Moderately satisfied
7	10.29%			Moderately dissatisfied
2	2.94%	I		Very dissatisfied
68	Respondents			
1. How satisfied	are vou with the fol	lowing? - The ti	imes of	ffered in the Writing Center
Count	Percent	<b>J</b>		
34	50.00%	-		Very satisfied
26	38.24%			Moderately satisfied
8	11.76%			Moderately dissatisfied
0	0.00%	[		Very dissatisfied
68	Respondents			
2. Please share	comments and/or si	uggestions abou	ut the W	Vriting Center:
Count	Percent			
34	100.00%	1		
34 34	100.00% Respondents	ii.		
34	Respondents	did you attend?		
34		did you attend?	•	
34 3. Which Weekl	Respondents y Course Review(s)	did you attend?	• •	
34 3. Which Weekl Count	Respondents y Course Review(s) Percent	did you attend?	•	
34 3. Which Weekl Count 13 13	Respondents y Course Review(s) Percent 100.00% Respondents		-	rse Reviews overall
34 3. Which Weekl Count 13 13	Respondents y Course Review(s) Percent 100.00%		-	rse Reviews overall
34 3. Which Weekl Count 13 13 4. How satisfied	Respondents y Course Review(s) Percent 100.00% Respondents		kly Cour	rse Reviews overall
34 3. Which Weekl Count 13 13 4. How satisfied Count	Respondents y Course Review(s) Percent 100.00% Respondents d are you with the fol Percent		kly Cour	
34 3. Which Weekl Count 13 13 4. How satisfied Count 9	Respondents y Course Review(s) Percent 100.00% Respondents d are you with the fol Percent 45.00%		kly Cour	Very satisfied
34 3. Which Weekl Count 13 13 4. How satisfied Count 9 8	Respondents y Course Review(s) Percent 100.00% Respondents d are you with the fol 45.00% 40.00%		kly Cour	Very satisfied Moderately satisfied
34 3. Which Weekl Count 13 13 4. How satisfied Count 9 8 8 2	Respondents y Course Review(s) Percent 100.00% Respondents d are you with the fol Percent 45.00% 40.00% 10.00%		kly Cour	Very satisfied Moderately satisfied Moderately dissatisfied
34 3. Which Weekl Count 13 13 4. How satisfied Count 9 8 8 2 1 20	Respondents y Course Review(s) Percent 100.00% Respondents d are you with the fol 45.00% 40.00% 10.00% Respondents	lowing? - Week	kly Cour	Very satisfied Moderately satisfied Moderately dissatisfied
34 3. Which Weekl Count 13 13 4. How satisfied Count 9 8 8 2 1 20	Respondents y Course Review(s) Percent 100.00% Respondents d are you with the fol 45.00% 40.00% 10.00% Respondents	lowing? - Week	kly Cour	Very satisfied Moderately satisfied Moderately dissatisfied Very dissatisfied
34 3. Which Weekl Count 13 13 4. How satisfied Count 9 8 2 1 20 5. How satisfied	Respondents y Course Review(s) Percent 100.00% Respondents d are you with the fol 45.00% 40.00% 5.00% Respondents d are you with the fol Percent Percent	lowing? - Week	kly Cour	Very satisfied Moderately satisfied Moderately dissatisfied Very dissatisfied
34 3. Which Week Count 13 13 4. How satisfied Count 9 8 2 1 20 5. How satisfied Count	Respondents y Course Review(s) Percent 100.00% Respondents d are you with the fol 45.00% Respondents d are you with the fol 5.00% Respondents d are you with the fol 65.00%	lowing? - Week	kly Cour	Very satisfied Moderately satisfied Moderately dissatisfied Very dissatisfied Course Review leaders
34 3. Which Weekl Count 13 13 4. How satisfied Count 9 9 8 2 1 20 5. How satisfied 5. How satisfied Count 1 20	Respondents y Course Review(s) Percent 100.00% Respondents d are you with the fol 45.00% 40.00% 5.00% Respondents d are you with the fol Percent Percent	lowing? - Week	kly Cour	Very satisfied Moderately satisfied Moderately dissatisfied Very dissatisfied Course Review leaders Very satisfied Very satisfied
34 23. Which Weekl Count 13 13 24. How satisfied Count 9 8 2 1 20 25. How satisfied Count 13 6	Respondents y Course Review(s) Percent 100.00% Respondents d are you with the fol 40.00% 40.00% 800% 800% 800% 800% 900% 900% 900% 9	lowing? - Week	kly Cour	Very satisfied Moderately satisfied Moderately dissatisfied Very dissatisfied Course Review leaders



do I. How ballonda	are yea mar are rea	ioning. The euppie	
Count	Percent		
5	62.50%		Very satisfied
2	25.00%		Moderately satisfied
1	12.50%		Moderately dissatisfied
0	0.00%		Very dissatisfied
8	Respondents		

Count	Percent		
7	87.50%		'ery satisfied
1	12.50%		Ioderately satisfied
0	0.00%		Ioderately dissatisfied
0	0.00%		/ery dissatisfied
8	Respondents		
How satisfied	d are you with the fol	owing? - The locations	offered for Supplemental Instruction sessions
Count	Percent		
5	62.50%		ery satisfied
3	37.50%		loderately satisfied
0	0.00%		loderately dissatisfied
0	0.00%	V V	ery dissatisfied
8	Respondents		
Please share	e comments and/or s	uggestions about Supple	emental Instruction sessions:
Count	Percent		
3	100.00%		
3	Respondents		
How many pe	eer mentor sessions	did you attend?	
Count	Percent		
3	75.00%	1	- 3 sessions
1	25.00%	4	- 6 sessions
1 0	25.00% 0.00%		- 6 sessions or more sessions
0	0.00% Respondents		or more sessions
0	0.00% Respondents	7	or more sessions
0 4 How satisfied	0.00% Respondents d are you with the fol	owing? - Peer mentor se	or more sessions
0 4 How satisfied Count	0.00% Respondents d are you with the fol Percent	owing? - Peer mentor s	or more sessions essions overall
0 4 How satisfied Count 3	0.00% Respondents d are you with the fol Percent 75.00%	owing? - Peer mentor se	or more sessions essions overall /ery satisfied
0 4 How satisfied Count 3 0	0.00% Respondents d are you with the fol Percent 75.00% 0.00%	owing? - Peer mentor so	or more sessions essions overall fery satisfied foderately satisfied
0 4 How satisfied Count 3 0 0	0.00% Respondents d are you with the fol Percent 75.00% 0.00%	owing? - Peer mentor so	or more sessions essions overall fery satisfied foderately satisfied foderately dissatisfied
0 4 How satisfied Count 3 0 0 1 4	0.00% Respondents d are you with the fol Percent 75.00% 0.00% 25.00% Respondents	owing? - Peer mentor so	or more sessions essions overall lery satisfied loderately satisfied loderately dissatisfied lery dissatisfied
0 4 How satisfied Count 3 0 0 1 4	0.00% Respondents d are you with the fol Percent 75.00% 0.00% 25.00% Respondents	owing? - Peer mentor so	or more sessions essions overall lery satisfied loderately satisfied loderately dissatisfied lery dissatisfied
0 4 How satisfied Count 3 0 0 1 1 4 How satisfied	0.00% Respondents d are you with the fol Percent 75.00% 0.00% 25.00% Respondents	owing? - Peer mentor so M M M M M M M M M M M M M	or more sessions essions overall lery satisfied loderately satisfied loderately dissatisfied lery dissatisfied
0 4 How satisfied Count 3 0 0 1 4 How satisfied Count	0.00% Respondents d are you with the fol Percent 0.00% 0.00% 25.00% Respondents d are you with the fol Percent	owing? - Peer mentor so N N N N N V N V N V V V V V V V V V V V V V	or more sessions essions overall 'ery satisfied Noderately satisfied 'ery dissatisfied 'ery dissatisfied tor staff
0 4 How satisfied Count 3 0 0 1 4 How satisfied Count 3	0.00% Respondents d are you with the fol Percent 0.00% 0.00% 25.00% Respondents d are you with the fol Percent 75.00%	owing? - Peer mentor so	or more sessions essions overall fery satisfied foderately dissatisfied foderately dissatisfied for staff fery satisfied for staff

Count	Percent			
3	75.00%			Very satisfied
1	25.00%			Moderately satisfied
0	0.00%			Moderately dissatisfied
0	0.00%			Very dissatisfied
4	Respondents			
Please share	comments and/or su	uggestions abou	ut peer	mentor sessions:
Count	Percent			
2	100.00%	ji		
2	Respondents			
Which fee-ba	sed Think Tank serv	vice(s) did you u	use last	semester (Fall 2009)? (Check all that apply)
Count	Percent			
6	60.00%	-		One on One Tutoring
4	40.00%	-		Exam Prep Session
0	0.00%			Learning Specialist
0	0.00%			Academic Specialist
10	Respondents			
How satisfied	l are you with the fol	lowing? - Fee-b	based s	ervices overall
Count	Percent			
4	40.00%			Very satisfied
4	40.00%	-		Moderately satisfied
2	20.00%			Moderately dissatisfied
0	0.00%			Very dissatisfied
10	Respondents			
How satisfied	l are you with the fol	lowing? - The fe	ee-base	ed staff
Count	Percent			
4	40.00%			Very satisfied
4	40.00%			Moderately satisfied
1	10.00%			Moderately dissatisfied
1	10.00%			Very dissatisfied
10	Respondents			
How satisfied	l are you with the fol	lowing? - The ti	imes of	fered for fee-based services
Count	Percent			
4	40.00%	-		Very satisfied
5	50.00%	-		Moderately satisfied
1	10.00%			Moderately dissatisfied
0	0.00%			Very dissatisfied
10	Respondents			

Count

Percent

5	100.00%		
	Count	Percent	
	1	20.00%	I feel as if the drop in tutoring was much more productive in the math department.
	1	20.00%	I really enjoyed the personal tutor I had as well as the method of teaching that person had, yet the times of availability were too strict and I wasn't able to get enough tutoring.
	1	20.00%	Make sure your tutors can tutor. For sure they're not all bad, one guy was fantastic, but one can ruin it all.
	1	20.00%	One on one was wonderful and helped a lot with the questions that I had!
	1	20.00%	Relatively confusing review that was too rushed and not really focused on explantions.
5	Respondents		

Q45. Do you plan on using Think Tank tutoring services this semester (Spring 2010)?								
Count	Percent							
118	52.91%		Yes					
69	30.94%		Not sure					
36	16.14%		No					
223	Respondents							